



SPECIFICATIONS

MAD B1-110	
Component	Pre-loaded enclosure
Size	1x10" (250mm)
Nominal Impedance	4 Ohm
Power RMS	250W
Power MAX	500W
Volume	19.5 L
Weight	8.8 KG
F3	49 Hz

MAD \$1-104	
Component	Subwoofer
Size	10" (250mm)
Nominal Impedance	4 Ohm
Power RMS	250W
Power MAX	500W
Freq. response	27-200Hz
Voice Coil	2" (51mm) PCW
Cone	IMPP
Dustcap	3D IMPP
Basket	M Steel
Magnet	Ferrite
Suspension	Rubber

MAD B1-110

ABSOLUTELY MAD

The MAD enclosures are made to be LOUD and last for years to come. Those awesome vibrations are what drives us to create impressive enclosures loaded with our subwoofers. We've used innovative and ground-breaking techniques that increase both durability and performance. All to make sure that you can pump up the volume and play your music all day and all night long.

A LOT OF BASS

Ever heard of the saying "Bang for the buck"? This has never been more true than with the MAD B1 series enclosures. This rigid and oversized square piece enclosure will show its true colors when you provide it with raw power!

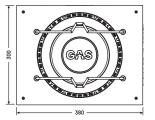
MADE TO PLAY LOUD

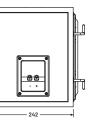
We want you to be as LOUD as you possibly can! The MAD B1 enclosures are pre-loaded with the MAD S1 subwoofer, which has a cone made by IMPP (Injection Molded Polypropylene) that withstands the toughest resonance and membrane break-up - even at really high SPL levels.

OPTIMIZED ENCLOSURE

LOUD isn't just important, it's our religion. We love it when the bass feels and sounds right. When we created the MAD S1 series subwoofers we ensured that they work great in both sealed and vented enclosures. For the B1 enclosures, we went with a sealed construction for the 10" and a slot-ported version for the 12" enclosures. We know things might get rough in the trunk so we added two more features. First of all: cool protective bars in front of the subwoofer. Secondly: custom feet so you can point the subwoofer downwards, or in whatever direction you prefer.

DIMENSIONS





INCLUDED ACCESSORIES



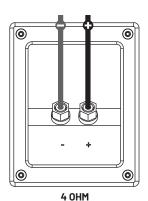
Brackets (2pcs)

e f Screws (8pcs)



Manual

TERMINAL CONNECTIONS



Standard connection -

GAS Audio Power

subject to change without notice)

